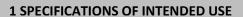


# **MFJ Fibre Jet polyamide**

Mungo MFJ Fibre Jet polyamide for use in drywall (sheetrock), autoclaved aerated concrete and gypsum block. In drywall (sheetrock) no pre-drilling is required. The available Duo-bit PZ2 can be used to screwin both the plug and the screw.






#### **Futures:**

- Mungo MFJ Fibre Jet is glass-fibre reinforced
- Electrically insulated
- For single and double plasterboards,
- For limited spacing behind the drywall (Fibre Jet 25mm)
- Thin cutting thread; easy and reliable installation in drywall
- Center point ensures an easy setting and drilling in the plate
- Pre installation
- Indoor and outdoor applications

#### **2 CHARACTERISTICS**

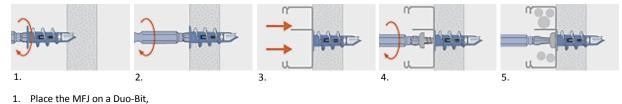


#### **Characteristics:**

- 1. Back twist lock permits the disassembly of screws without the movement of the plug,
- 2. the thin cutting thread prevent expansion in soft building materials,
- 3. drilling-dust pockets allow ramming of building material to be removed in to the plug,
- 4. center point ensures an easy setting and drilling in the plate (in drywall no pre-drilling is required),
- 5. Duo-Bit PZ2 for setting the MFJ (Fibre Jet polyamide).

# **3 INSTALLATION INSTRUCTIONS**

# Graphic installation guide for MFJ Fibre Jet polyamide



- 2. screw the MFJ directly into the drywall, until the collar is flush with the surface (in other materials 7 mm pre-drilling is recommended),
- 3. position the building material,
- 4. insert the screw using a Duo-Bit PZ2,
- 5. the building material may only bear on the plug collar.

Mungo Befestigungstechnik AG Bornfeldstrasse 2 CH-4600 Olten · Switzerland Phone +41 62 206 75 75 Fax +41 62 206 75 85

mungo@mungo.swiss

# Base materials:

- Plasterboard
- Gypsum
- Aerated concrete

#### **Applications:**

- Pictures
- Lamps
- Rails
- Small wall-mounted shelves

www.mungo.swiss

Page 1 of 2 / EN 05/19



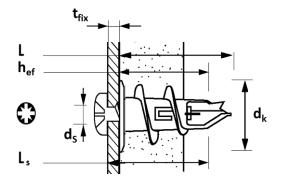
# **4 INSTALATION DATA**

Installation parameters for MFJ Fibre Jet polyamide

# Installation parameters for MFJ Fibre Jet polyamide

MFJ Fibre Jet polyamide			MFJ25	MFJ32	MFJ32-S <sup>1)</sup>				
Plug length	L	[mm]	25	32	32				
Collar outer diameter	d <sub>k</sub>	[mm]	13	14	14				
Installation data									
Nominal drill hole diameter	d <sub>0</sub>	[mm]	7	7	7				
Screw diameter	ds	[mm]	4 - 4.5	4 - 4.5	4.5				
Entire screw length	Ls	[mm]	h <sub>ef</sub> + t <sub>fix</sub>	h <sub>ef</sub> + t <sub>fix</sub>	30				
Screw 4 mm effective anchorage depth	≥ h <sub>ef</sub>	[mm]	20	20					
Screw 4.5 mm effective anchorage depth	≥ h <sub>ef</sub>	[mm]	15	15	15				
Maximum fixture thickness	t <sub>fix</sub>	[mm]	_	_	15				

<sup>1)</sup>Product includes the wood screw PZ2 4.5x30 mm



# **5 BASIC PERFORMANCE DATA**

Basic performance data for MFJ Fibre Jet polyamide with safety factor 3

# Basic performance data for MFJ Fibre Jet polyamide

MFJ Fibre Jet polyamide			MFJ25	MFJ32	MFJ32-S <sup>1)</sup>
Plug length	L	[mm]	25	32	32
Recommended tension resistance					
Plasterboard d = 12.5 mm	N <sub>rec</sub>	[N]	90	90	90

<sup>1)</sup>Product includes the wood screw PZ2 4.5x30 mm

# **6 IMPORTANT NOTICE**

Values in this document are only valued for Mungo MFJ Fibre Jet polyamide. In recommended resistance the partial safety factor  $\gamma = 3$  is considered. For combination of tensile loads, shear loads, bending moments as well as reduced edge distances or spacing's (anchor groups) above given values needs to be reduced. The data must be checked by the user under the responsibility of an engineer experienced in anchorage. This is to ensure there are no errors and all data is complete and accurate and complies with all rules and regulations for the actual conditions and application.

Mungo Befestigungstechnik AG Bornfeldstrasse 2 CH-4600 Olten · Switzerland Phone +41 62 206 75 75 Fax +41 62 206 75 85

mungo@mungo.swiss