

# **MJP Jet Plug metal**

Mungo Jet Plug metal is designed for use in soft building materials. In drywall (sheetrock) no pre-drilling is required. MJP is to be used with a screw and MJPm is available with metric thread M6 or M8.



## **1 SPECIFICATIONS OF INTENDED USE**

#### Futures:

behind the board

- MJP39 For single, double drywall, plasterboard and gypsum fibre board
- MJP32 For single, double drywall, plasterboard,
- gypsum fibre board and limited spacing behind the drywall - MJP25 - For single plasterboard and reduced spacing

#### **Base materials:** - Plasterboard

- Chipboard
- Gypsum
- Aerated concrete
- Cement fiber board

## **Applications:**

- Pictures
- Lamps
- Rails
- Small wall-mounted shelves

**2 CHARACTERISTICS** 

- MJPm with metric thread (M6 or M8)

# MJP (Jet Plug metal)



# MJPm (Jet Plug metal with thread)

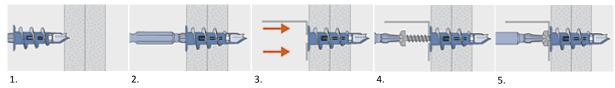


#### **Characteristics:**

- 1. MJP Back twist lock permits the disassembly of screws without the movement of the plug,
- 2. the thin cutting thread prevent expansion in soft building materials,
- 3. drilling-dust pockets allow ramming of building material to be removed in to the plug,
- 4. center point ensures an easy setting and drilling in the plate (in drywall no pre-drilling is required),
- 5. MJPm (Jet Plug metal with thread) with M6 or M8 thread allows efficient fitting of the attached elements.
- 6. Duo-Bit for setting the MJP (Jet Plug metal),
- 7. SQ-Bit for setting the MJPm (Jet Plug metal with thread).

## **3 INSTALLATION INSTRUCTIONS**

#### Graphic installation guide



- Place the MJP (Jet Plug metal) on a Duo-bit or MJPm (Jet Plug metal with thread) on a SQ-Bit, 1.
- screw the Jet Plug directly into the drywall, until the collar is flush with the surface (in other materials 6 mm pre-drilling is recommended), 2
- position the building material, 3.
- insert the screw using a Duo-Bit for MJP (Jet Plug metal), or corresponding nut and washer for MJPm (Jet Plug metal with thread), 4.
- the building material may only be applied on the plug collar. 5.

| Mungo                  | Bornfeldstrasse 2           | Phone | +41 62 206 75 75 |            |
|------------------------|-----------------------------|-------|------------------|------------|
| Befestigungstechnik AG | CH-4600 Olten · Switzerland |       | +41 62 206 75 85 | mungo@mung |



## **4 INSTALATION DATA**

Installation parameters for MJP (Jet Plug metal) and MJPm (Jet Plug metal with thread)

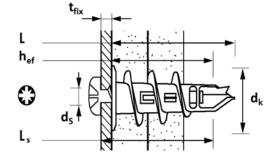
# Installation parameters

| MJP Jet Plug Metal   |                   |      | MJP25                              | MJP32                              | MJP39                              | MJP32-S <sup>1)</sup> | MJP39-S <sup>1)</sup> | MJPm/M6 <sup>2)</sup> | MJPm/M8 <sup>2)</sup> |
|--|-------------------|------|------------------------------------|------------------------------------|------------------------------------|-----------------------|-----------------------|-----------------------|-----------------------|
| Plug length  | L                 | [mm] | 25                                 | 32                                 | 39                                 | 32                    | 39                    | 39                    | 39                    |
| Collar outer diameter  | d <sub>k</sub>    | [mm] | 13                                 | 14                                 | 14                                 | 14                    | 14                    | 14                    | 14                    |
| INSTALLATION DATA FOR MJP Jet Plug m                         | etal              |      |                                    |                                    |                                    |                       |                       |                       |                       |
| Nominal drill hole diameter                                  | do                | [mm] | 6                                  | 6                                  | 6                                  | 6                     | 6                     |                       |                       |
| Screw diameter   | ds                | [mm] | 4 - 4.5                            | 4 - 4.5                            | 4 - 4.5                            | 4.5                   | 4.5                   |                       |                       |
| Metric threaded rod size                                     | ds                | [mm] | M4                                 | M4                                 | M4                                 | —                     | _                     |                       |                       |
| Entire screw length  | Ls                | [mm] | h <sub>ef</sub> + t <sub>fix</sub> | h <sub>ef</sub> + t <sub>fix</sub> | h <sub>ef</sub> + t <sub>fix</sub> | 30                    | 30                    |                       |                       |
| Screw 4 mm effective anchorage depth                         | ≥ h <sub>ef</sub> | [mm] | 20                                 | 20                                 | 20                                 | —                     | _                     |                       |                       |
| Screw 4.5mm effective anchorage depth                        | ≥ h <sub>ef</sub> | [mm] | 15                                 | 15                                 | 15                                 | 15                    | 15                    |                       |                       |
| Maximum fixture thickness                                    | t <sub>fix</sub>  | [mm] | _                                  | —                                  | —                                  | 15                    | 15                    |                       |                       |
| INSTALLATION DATA FOR MJPm Jet Plug metal with metric thread |                   |      |                                    |                                    |                                    |                       |                       |                       |                       |
| Nominal drill hole diameter                                  | do                | [mm] |                                    |                                    |                                    |                       |                       | 6                     | 6                     |
| Metric threaded rod size                                     | d <sub>m</sub>    | [mm] |                                    |                                    |                                    |                       |                       | M6                    | M8                    |
| Threaded rod length  | L <sub>G</sub>    | [mm] |                                    |                                    |                                    |                       |                       | 7                     | 7                     |
| <sup>1)</sup> Desident index the second second second        |                   | •    |                                    |                                    |                                    |                       |                       |                       |                       |

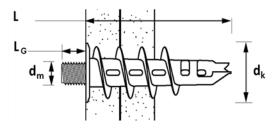
<sup>1)</sup>Product includes the wood screw PZ2 4.5x30 mm

<sup>2)</sup>MJPm (Jet Plug metal with metric thread)

#### MJP (Jet Plug metal)



#### MJPm (Jet Plug metal with thread)



#### **5 BASIC PERFORMANCE DATA**

Basic performance data for MJP and MJPm with safety factor 3

#### **Recommended tension resistance**

| MJP Jet Plug Metal                      |                  |      | MJP25 | MJP32 | MJP39 | MJP32-S <sup>1)</sup> | MJP39-S <sup>1)</sup> | MJPm/M6 <sup>2)</sup> | MJPm/M8 <sup>2)</sup> |
|---|------------------|------|-------|-------|-------|-----------------------|-----------------------|-----------------------|-----------------------|
| Plug length                             | L                | [mm] | 25    | 32    | 39    | 32                    | 39                    | 39                    | 39                    |
| RECOMMENDED TENSION LOAD                |                  |      |       |       |       |                       |                       |                       |                       |
| Plasterboard d = 12.5 mm                | N <sub>rec</sub> | [N]  | 100   | 100   | 100   | 100                   | 100                   | 100                   | 100                   |
| Aerated concrete with 6 mm pre-drilling | N <sub>rec</sub> | [N]  | 100   | 100   | 100   | 100                   | 100                   | 100                   | 100                   |
| Gypsum with 6 mm pre-drilling           | N <sub>rec</sub> | [N]  | -     | -     | 220   | -                     | 220                   | 220                   | 220                   |
| Gypsum fibre board                      | N <sub>rec</sub> | [N]  | 150   | 150   | 150   | 150                   | 150                   | 150                   | 150                   |
| Chipboard with 6 mm pre-drilling        | N <sub>rec</sub> | [N]  | 450   | 450   | 450   | 450                   | 450                   | 450                   | 450                   |

<sup>1)</sup>Product includes the wood screw PZ2 4.5x30 mm

<sup>2)</sup>MJPm (Jet Plug metal with metric thread)

#### **6 IMPORTANT NOTICE**

Values in this document are only valued for Mungo MJP (Jet Plug metal) and MJPm (Jet Plug metal with metric thread). In recommended resistance the partial safety factor  $\gamma = 3$  is considered. For combination of tensile loads, shear loads, bending moments as well as reduced edge distances or spacing's (anchor groups) above given values needs to be reduced. The data must be checked by the user under the responsibility of an engineer experienced in anchorage. This is to ensure there are no errors and all data is complete and accurate and complies with all rules and regulations for the actual conditions and application.

Mungo Befestigungstechnik AG

Bornfeldstrasse 2 CH-4600 Olten · Switzerland Phone +41 62 206 75 75 Fax +41 62 206 75 85

mungo@mungo.swiss